

Rotatable Bracket for FDL Pro-Series UFO

SKU#101364 FDUFO-PRO-RotatableBracket

User Manual

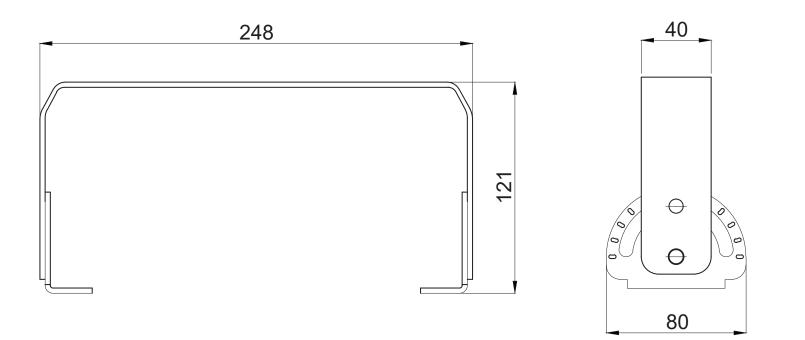




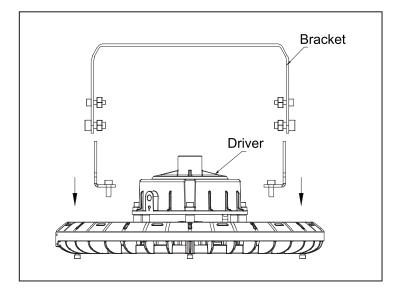


100 Shields Court Unit B Markham, Ontario Canada, L3R 9T5

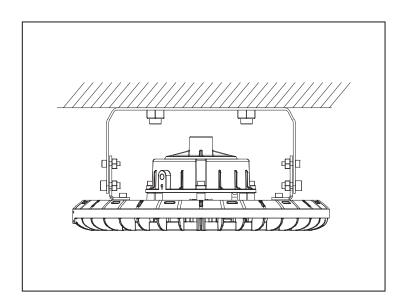
Size



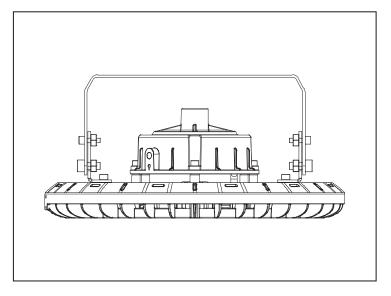
Installation



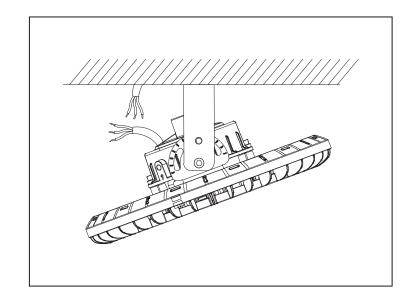
1.The bracket fixing plate is screwed to the lamp.



3.Install the lamp bracket on the prearranged wall screws and tighten the nuts.



2. Screw the U-shaped bracket onto the bracket fixing plate.



4. Adjust the proper angle of lamp, tighten the nut and connect according to the corresponding wire.