FDL LED SHOP LIGHT



■ Product Features



- Easily use, can be plug into power socket.
- Instant on to full brightness.
- Input Voltage: 120V, 50/60Hz.
- CRI(Ra)>80, Beam Angle> 120°.
- ETL/cETL/listed.50,000 Hrs, 5 years warranty.







■ Product Applications

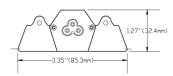
Metal SHOP LIGHT Wide Application: great solution for garages, workshop, basement, warehouse, equipment room.


■ Structure Features

• Shell materials: Pastic+Aluminum

• Color: Sliver

• Net weight: 1.10Kg (2.42lbs) Unit: inch(mm)









• Linkable need to add linkable wire or a connector (Sold Separately)

Factory Direct Lighting |100 Shields Court, Markham, ON Canada L3R 9T5 | 905-944-1210 • 1-855-533-0743 | http://www.fdlighting.ca

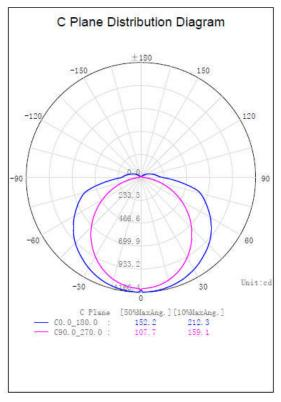
FDL LED SHOP LIGHT

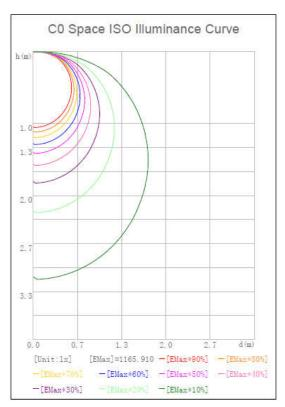


■ Technical Parameters

Туре	FDSL-2040				
Power	40W	Lighting Angle	>120°		
Input Voltage	AC120V	LED Brightness Decay	<5%/6000 hrs		
PF	>0.9	Working Life	>50000 hrs		
Driver Efficiency	>90%	Working Temperature	-30 - +45°C		
Luminous Flux	5269LM	Storage Temperature	-40 -+80°C		
Color Temperature	5000K	Protection Level	IP40/Damp Location		
CRI	Ra>80	Cable	20AWG		

■ Photometry:





Factory Direct Lighting |100 Shields Court, Markham, ON Canada L3R 9T5 | 905-944-1210 • 1-855-533-0743 | http://www.fdlighting.ca

FDL LED SHOP LIGHT



■ ORDERING INFORMATION:

EXAMPLE: FDSL-2040-5K-120V

FDL	SL	2040	50	В
Company	Product	Power	CCT	Voltage
FDL	SL	2040(40W)	5K	120V
	SHOP LIGHT			

■ Product Certifications



